


# 0,5 W CW Laser Diode

Model ATC-C500-35









## **Key features**

- 0.5 W CW output power
- 35 μm emitting aperture
- High efficiency MOCVD InAlGaAs quantum well design
- High reliability
- Open heat sink, c-mount, ATC and TO-3 nackages

## **Applications**

- Solid-state laser pumping
- Medical, ophthalmic and dental application
- Free-space communication
- Beacons and illumination
- Testing and measuring applications
- Printing

# **Description**

The ATC series laser diodes are manufactured on the base of the MOCVD grown InAlGaAs quantum well heterostructures. It provide a very accurate control of the chemical composition and grown layer thickness and ensure high reproducibility of the main device parameters: threshold current density, differential quantum efficiency, etc.

Innovative post-growth technology enables to develop a highly efficient technological cycle for the laser diode manufacturing. Laser diodes are soldered on to the heat sink with the epitaxial layers down, which ensures efficient heat removal and provides high optical output power. ATC-SD carries out testing of each device (up to 500 hours of operation in CW mode) and one-off certification after the test. This procedure ensures the selection of highly reliable samples.

Lasers of the following configurations are manufactured: open heat sink, c-mount, ATC package and TO-3 package. Open heat sink and c-mount types are preferable if the user carries out different manipulations with the laser crystal. In this case user should provide an additional radiator and encapsulates the entire unit by himself. The ATC package is a hermetically sealed case with a flat output window. This unit allows operation without a complementary heat sink in a pulsed mode. The small heat resistance of the ATC package provides a low temperature difference between external package surface and laser diode. The TO-3 package includes a Peltier thermocooler and thermistor, which allows to maintain constant operation temperature. Being adjusted and completely compatible to the worldwide standards, our version of TO-3 package has a detachable mounting ring. This gives a higher variety of possible applications and allows to achieve a higher density of the device design in the user's applications.

The ATC and TO-3 packages may contain a monitor photodiode as an option, which ensures stabilization of the radiation power. Photodiode characteristics are linear with a wide power range. The photodiode operates without opposite bias and the response time is about 50 ns. The photodiode current is a relative value which may be used as a feedback for control and adjustment of the emitted optical power. The maximum photodiode current is 10 mA.

All packages may contain a cylindrical microlens as an option, which reduces the radiation divergence in 20 times (in off-axis plane). With this option customer can work without additional optical systems or can use an inexpensive long focus lens.



### Safety

The laser light emitted from the laser diode is invisible and may be harmful to the human eye. When in use, safety precautions should be taken, to avoid possibility of eye damage. These laser diodes are classified as **Class IIIb lasers**. It means that user should not look into the beam along its optical axis or allow a direct eye exposure. Refer to operations manual for additional precautions and procedures.

Caution: the use of optical instruments with this product will increase eye hazard.

**ESD:** Laser diodes are very sensitive to the electrostatic discharge. Caution should be taken when using these devices.

## **Specification**

Parameter	Symbol	Values			Unit
(T <sub>OP</sub> =25 <sup>O</sup> C)		Min.	Тур.	Max	Offic
Output power (continuous wave) <sup>1)</sup>	P <sub>CW</sub>		500		mW
Emission wavelength 2)	λ	805	808	811	nm
Spectral width (FWHM) 2)	Δλ		3		nm
Differential quantum efficiency	$\eta_{D}$	0.8	1.0	1.2	W/A
Emitting dimensions	WxH		35 x 1.0		μm
Threshold current	I <sub>TH</sub>	0.07	0.1	0.15	Α
Operating current 1)2)	I <sub>OP</sub>		0.6	0.9	Α
Operating voltage 1)2)	U <sub>OP</sub>		1.8	2.0	V
Differential series resistance	Rs		0.4	0.6	Ω
Beam divergence (FWHM)	$egin{array}{c} \Theta_{  } \ \Theta_{\perp} \end{array}$		10 40	12 45	Deg.
Temp. coefficient of threshold current 3)	T <sub>0</sub>		130		K
Temp. coefficient of operating current	I <sub>OP2</sub> /I <sub>OP1</sub> T		0.7		%/K
Temp. coefficient of wavelength	Δλ/ΔΤ		0.27	0.3	nm/K
Thermal resistance	R⊤		10		K/W

# **Maximum ratings**

Output power (continuous wave) <sup>1)</sup>	P <sub>CW</sub>		 550	mW
Reverse voltage	$U_R$		 2	V
Operating temperature (for sealed case)	T <sub>OP</sub>	- 10	 + 50	K
Storage temperature (for sealed case)	T <sub>ST</sub>	- 40	 + 60	K
Lead soldering temperature (for 5 sec)	Ts		 250	K

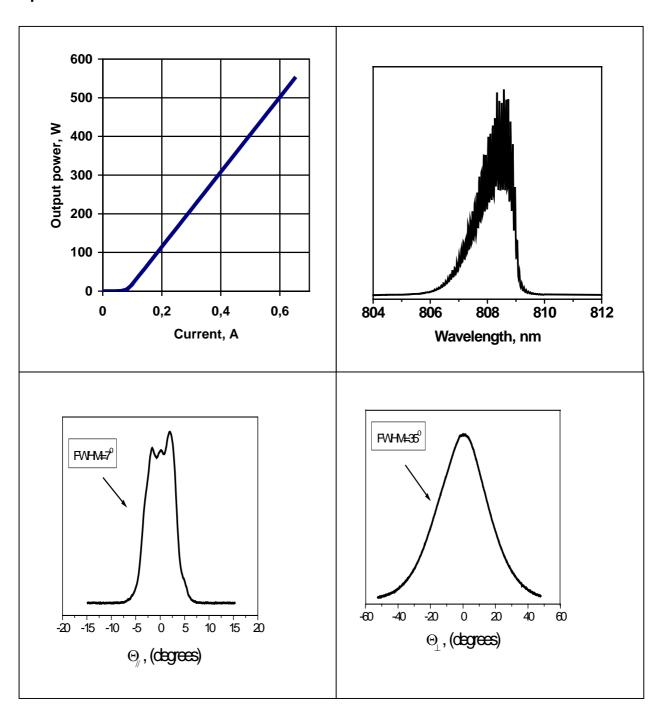
<sup>1)</sup> Optical power is measured by coupling with 0.75 NA collection optics

<sup>&</sup>lt;sup>2)</sup> The value corresponds to 0.5 W CW optical output power

<sup>&</sup>lt;sup>3)</sup> Temp. coefficient of threshold current can be modeled as: I<sub>TH2</sub>=I<sub>TH1</sub>exp[(T<sub>2</sub>-T<sub>1</sub>)/T0]



# **Optical characteristics**

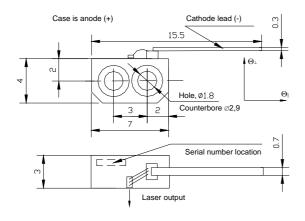


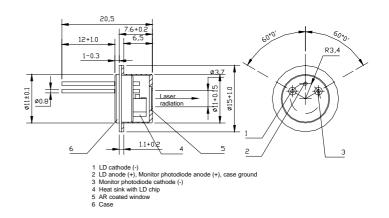


**Package specifications.** All dimensions are specified in mm. Tolerances  $\pm$  0.25

#### **OPEN HEAT SINK PACKAGE**

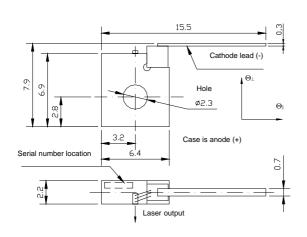
#### ATC-PACKAGE

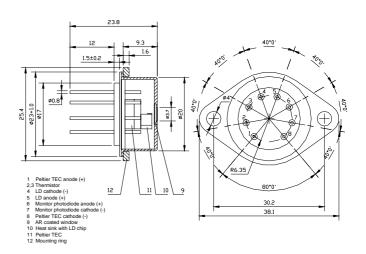




#### **C-MOUNT**

**TO-3 PACKAGE** 





All devices are pretested and will be delivered with the certificate including measured laser characteristics. For safety, unpacking, handling, mounting, operating and warranty issues, please read attentively our "**Operating manual**".

Warning: ATC-SD reserves the right to change the design and specification of any product at any time without notice.

P.O.Box 29, St.Petersburg 194156 Russia, http://www.atcsd.ru Phone +7-812-244-2532, Fax +7-812-703-1526, e-mail: Sales@atcsd.ru